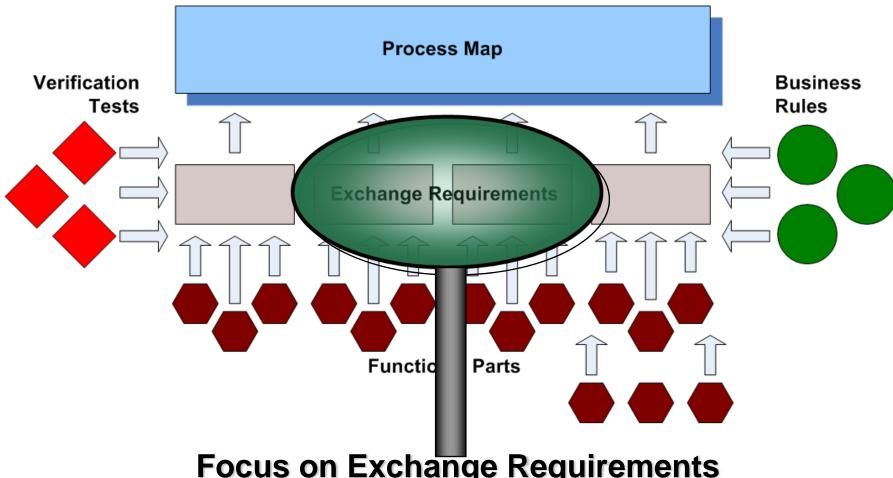


### **IDM Technical Architecture**



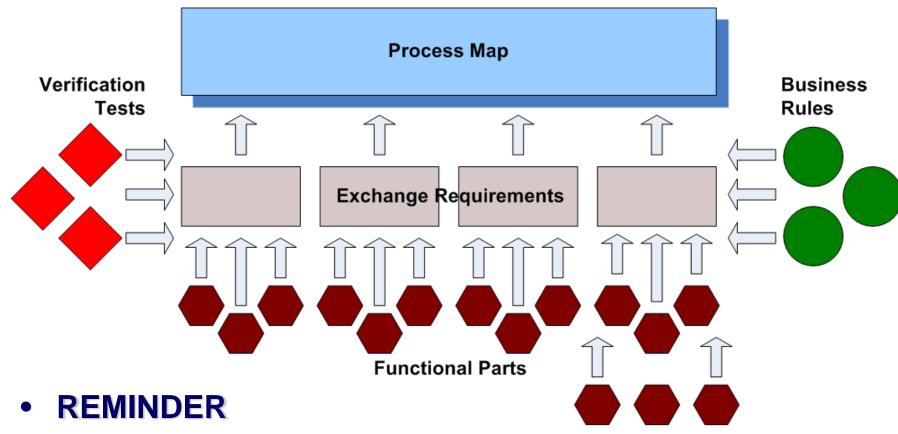








#### **IDM Technical Architecture**



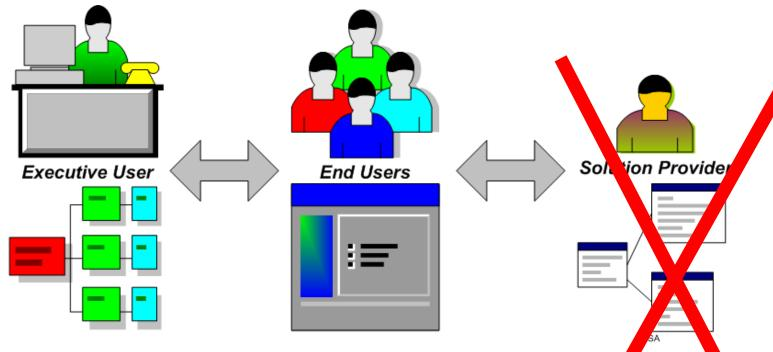
- A set of information that needs to be exchanged to support a particular business requirement at a particular stage of a project
- provides a description of the information in non technical terms







#### **Users**



- aware of process and business impacts
- doesn't need technical detail about use of information in the process
- does not need to know about software or format
- needs to know what information to expect and how to use it in the business process
- does not need to know about software or format
- write software + data exclange interface
- ngeds to know what sers expect from oftware
- needs to know about the exchange format







## **Exchange Requirement**

**Business Case** Development

### WHO (is requesting)

Actor Requesting Information to Support a Process or Decision (Authoritative Reference OMNI CLASS - Table 33 & 34)



WHY (project/process use or benefit)

Why is this information important for a project activity (Authoritative Reference OMNI CLASS- Table 32)



### WHEN (stage in project)

(Authoritative Reference OMNI-CLASS-Table 31) Table 31 is tied to Ifc Phases (Project Lifecycle) Table 22 for Construction Phasing



#### WHAT

Dataset in BIM that supports the request and benefit) Because BIM use aggregates Information Several Tables Support this activity. Authoritative Reference OMNI-CLASS Tables 14, 21, 23, 41, 49.



#### To WHOM

Group/Actor that provides/fullfills the information need OMNI-Class 33. 34







#### WHAT

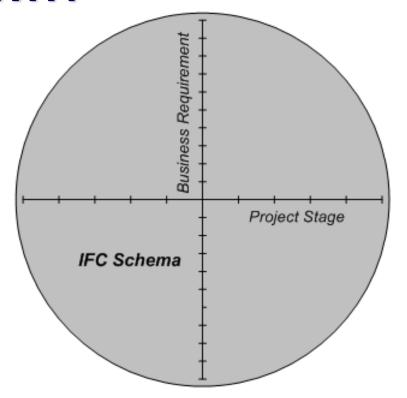
- A set of information that needs to be exchanged to support a particular business requirement at a particular stage of a project.
- An exchange requirement is independent of the format in which data will be shared.
  - It can be used to support requirements in any situation
    - Industry Foundation Classes (IFC)
    - Geographic Markup Language (GML)
    - CIMsteel Integration Standards
    - etc.
- An exchange requirement is intended to provide a description of the information in non technical terms.
- The principal audience for an exchange requirement is the user (architect, engineer, constructor etc.).







### **WHY**



Business Requirement Project Stage IFC Schema

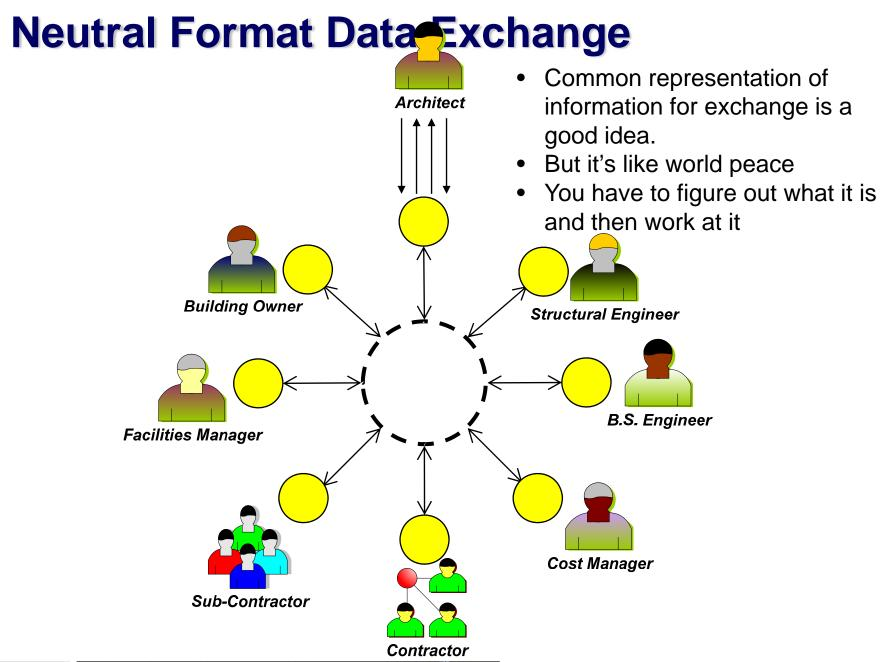
- IFC supports all business requirements at all project stages.
- used to capture all project information
- does not capture day to day transactions

- support for one business process over multiple project stages
- capture day to day transactions
- consistent with IFC
- support what solution providers need to implement





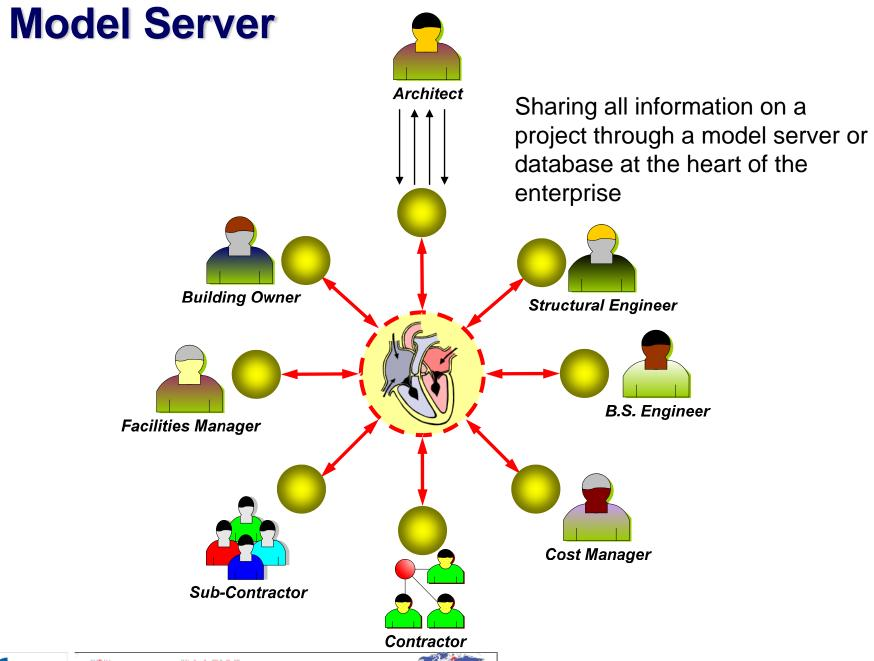






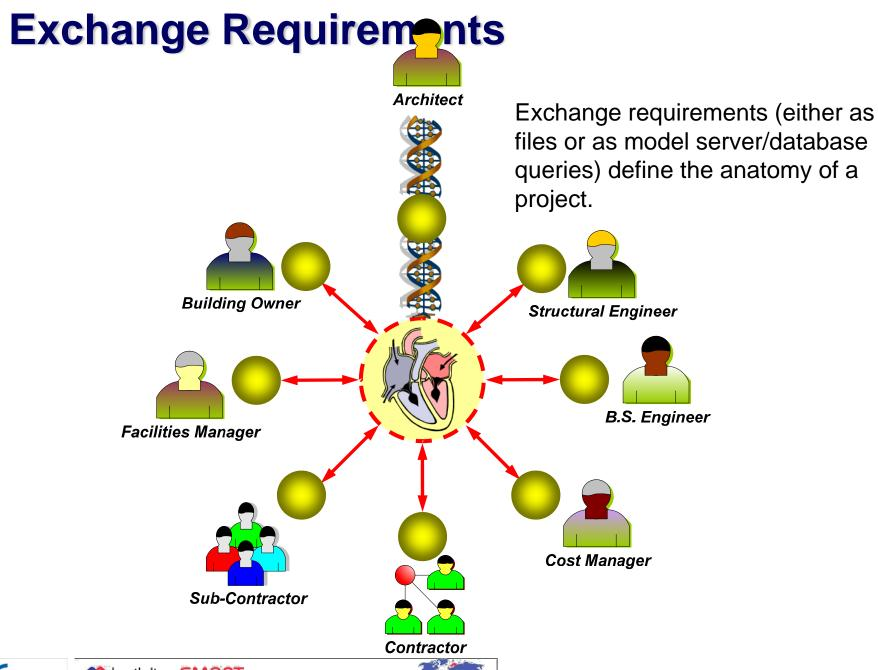








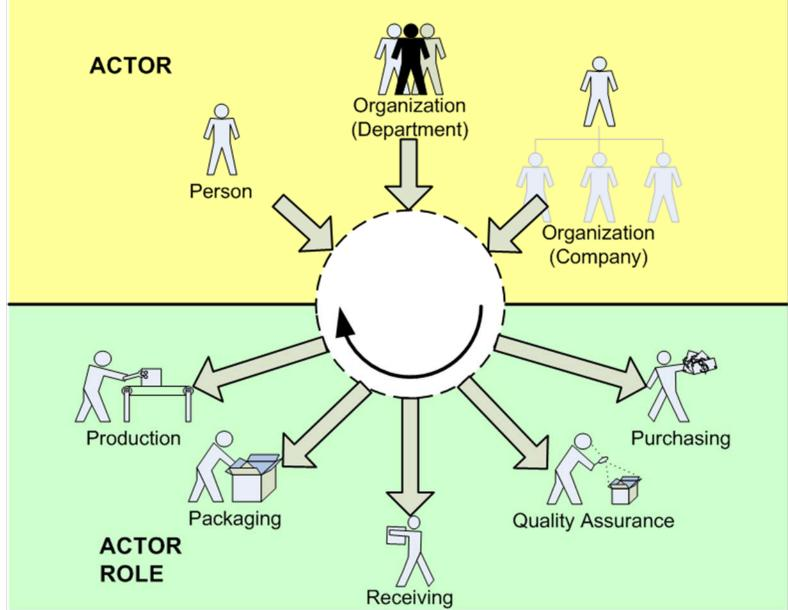








### **WHO**

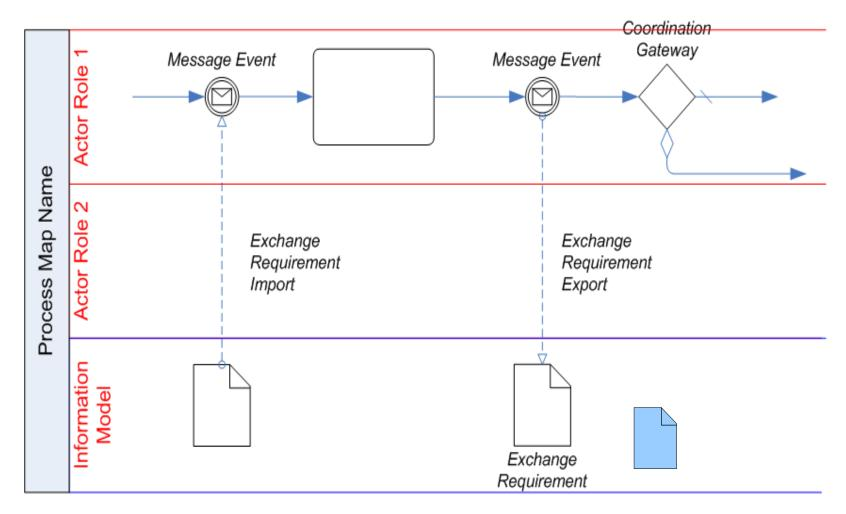








### WHEN



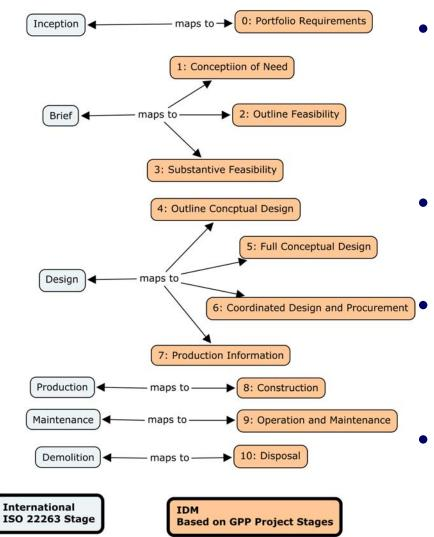
An 'Exchange Requirement' is always shown in a process map as a data object within the Information Model swimlane.







## **Standard Project Stages**



- Exchange requirements developed by:
  - different people
  - in different places
  - at different times,
- Need consistency in the identification of the stages in a project
  - Without consistency, it is not possible to bring exchange requirements together in an information framework.
- Standard exchange requirements in IDM use project stages from the Generic Process Protocol (GPP).







# **GPP Project Stages**

Stage	Description	Definition								
Pre-project stages										
0	Portfolio requirements	Establish the need for a project to satisfy the clients business requirement								
1	Conception of need	Identify potential solutions to the need and plan for feasibility								
2	Outline feasibility	Examine the feasibility of options presented in phase 1 and decide which of these should be considered for substantive feasibility								
3	Substantive feasibility	Gain financial approval								
Pre-Construction stages										
4	Outline conceptual design	Identify major design elements based on the options presented								
5	Full conceptual design	Conceptual design and all deliverables ready for detailed planning approval								
6	Coordinated design (and procurement)	Fix all major design elements to allow the project to proceed.  Gain full financial approval for the project								
Constru	ction stages									
7	Production Information	Finalise all major deliverables and proceed to construction.								
8	Construction	Produce a product that satisfies all client requirements.								
D4		Handover the building as planned.								
	nstruction stages									
9	Operation and maintenance	Operate and maintain the product effectively and efficiently.								
10	Disposal	Decommission, dismantle and dispose of the components of the project and the project itself according to environmental and health/safety rules								







## **Localizing Project Stages**

- Generic project stages are useful for creating a global standard
- But they are not useful for real projects in real places
- Generic project stages need to be mapped to local standard stages

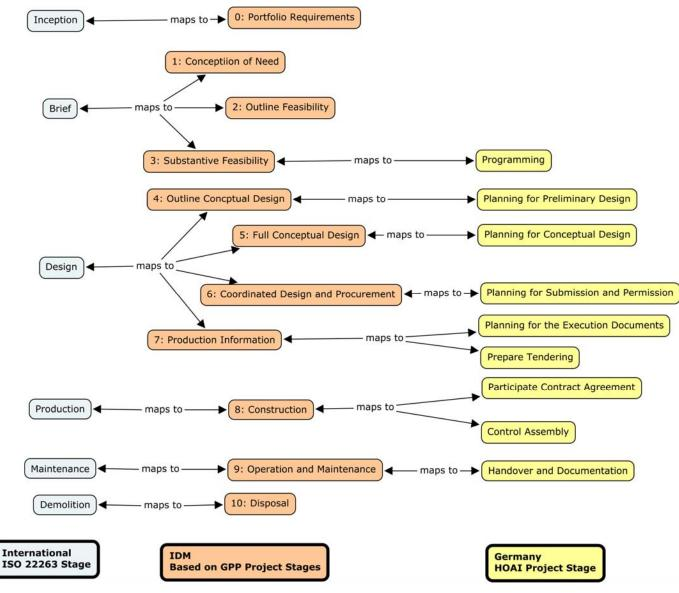
#### RULES

- Standard stages and local protocol stages should always conform to boundaries such that there is a 1:1, 1:many or many:1 relationship between them.
- Project stages must not cross boundaries such that a stage in a local protocol starts part way through one standard stage and ends part way through another standard stage.





# **Localizing Project Stages (1)**









## **Localizing Project Stages (2)**

15 00 00	Project Deliver	y Selection Stag	e			
	15 10 00	Project Deliver	y Evaluation Method Phase			
	15 20 00	Team Assembly Phase				
		15 20 11	Design Team Selection Phase			
		15 20 14	Project Team Selection Phase			
		15 20 17	Design/Builder Selection Phase			
		15 20 21	Construction Manager Selection Phase			
		15 20 24	Request for Qualifications (RFQ) Phase			
		15 20 27	Request for Qualifications (RFQ) Evaluation Pha			
		15 20 31	Request for Proposals (RFP) Phase			
		15 20 34	Request for Proposals (RFQ) Evaluation Phase			
		15 20 37	Interview Phase			
20 00 00	Design Stage					
	20 10 00	Preliminary Pro	Preliminary Project Description Phase			
		20 10 11	Preliminary Engineering Phase			
		20 10 14	Conceptual Design Phase			
		20 10 17	Schematic Design Phase			
		20 10 21	Preliminary Design Phase			
	20 20 00	Design Develo				
		20 20 11	Detailed Design Phase			
		20 20 14	Final Design Phase			
		20 20 17	Prototype Design and Testing Phase			
		20 20 21	Engineering Analysis Test Phase			
		20 20 24	Product Selection Phase			
		20 20 27	Material Selection Phase			
		20 20 31	Equipment Selection Phase			
		20 20 34	Estimating Phase			
		20 20 37	Value Analysis Phase			
25 00 00		ocuments Stage				
	25 10 00		ocuments Preparation Phase			
		25 10 11	Construction Data Preparation Phase			
		25 10 14	Drawing Preparation Phase			

#### **Omniclass Table 31**

Phase

Stage											
Phase			Phase			Phase					
Activity											

Make sure that the depth of project stage identification does not become unreasonable and unworkable







# **Localizing Project Stages (3)**

#### **Exchange Requirements**

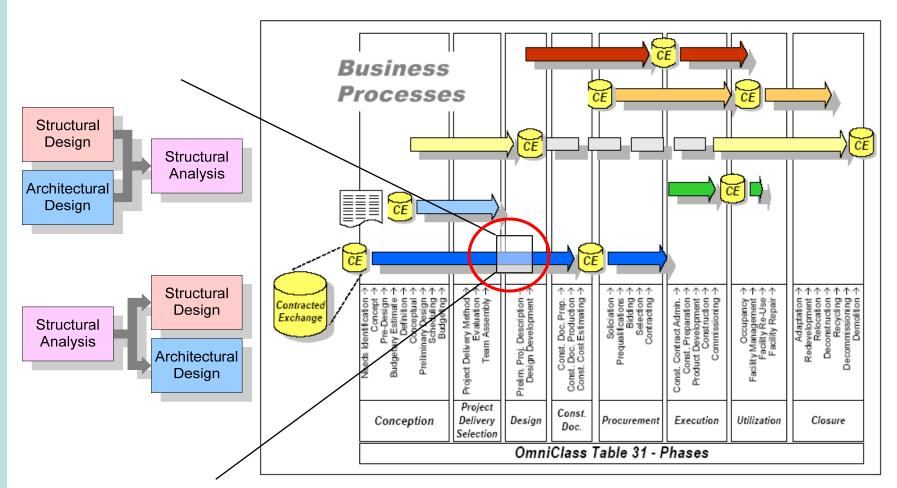


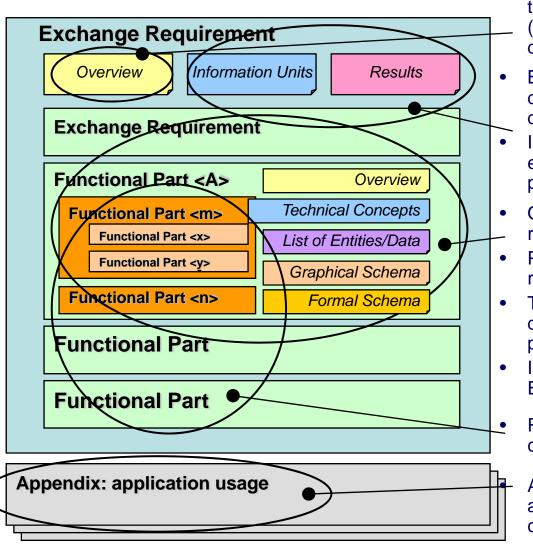
Illustration from the North American NBIMS development







## IDM's Exchange Requirement definition



- Plain language description to make it easy to understand for different groups (managers, project participants, software developers
- Building professional terminology No deep technical detail or references to data format.
- Identifies the information needing to be exchanged at a point in the business process
- One or several "groups" of information required to perform a certain process.
- Possibility to define separate exchange requirements for each "group".
- This applies to the both to the Information delivered to the process and from the process (the result).
- Identifies the functional parts to be used in a Exchange Requirement
  - Recursive, enabling re-use and recombination at many levels

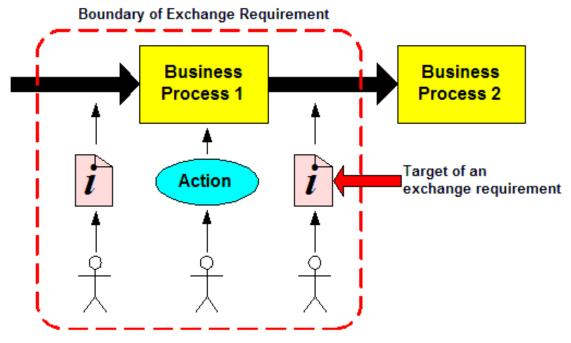
Appendix contains information on how applications should be used to ensure correct IFC export and/or import







## **Exchange requirement - basics**



- An ER captures the role of actors
  - performing an action
    - set the value of an item of information
  - providing the input
  - benefiting from the output
- The target of an ER is the resulting output information



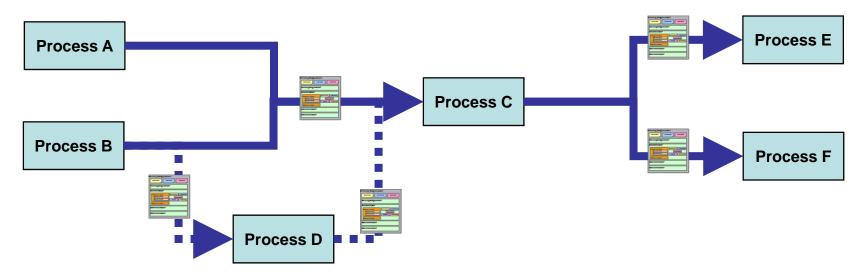




## **Exchange Requirements in the process**



Exchange requirement (ER)

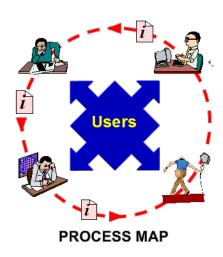


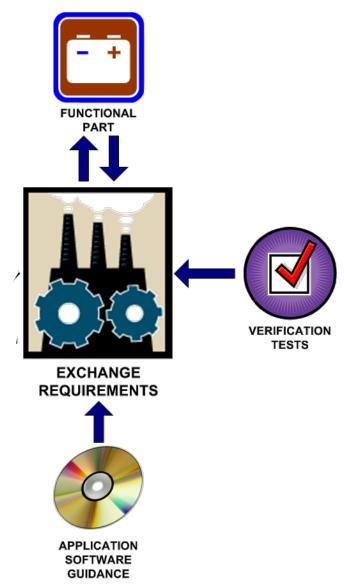






## **Routes to Exhange Requirements**



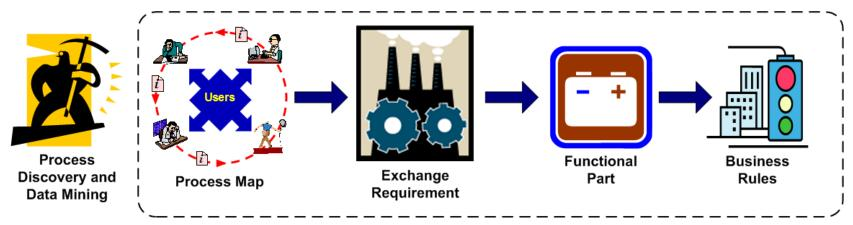




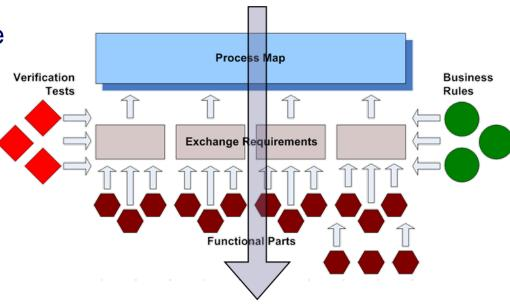




## **Process Discovery - Method**



- 'Conventional' process where development starts with no prior content
- Allows ordered development that 'trickles' down the IDM technical architecture

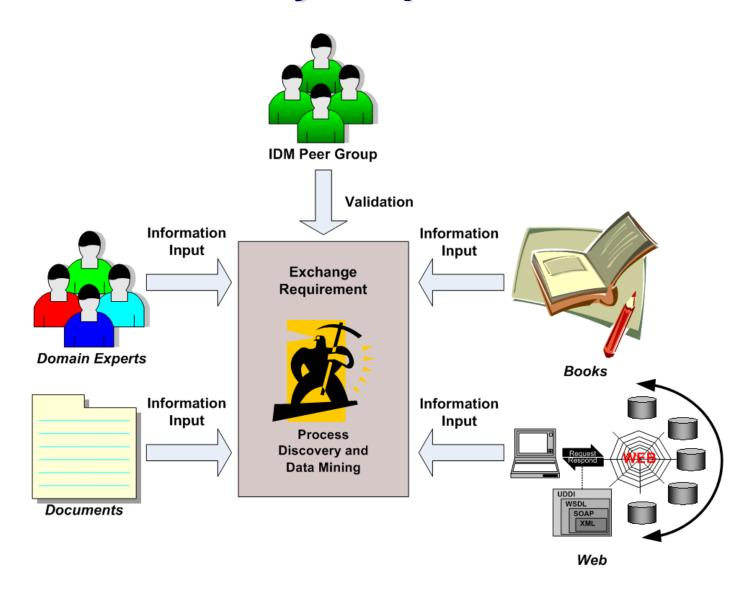








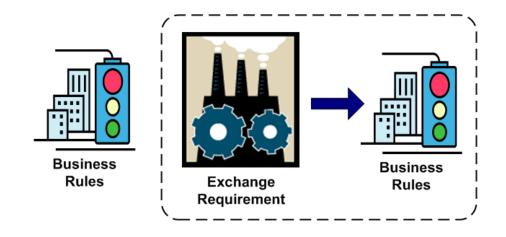
# **Process Discovery – Input Sources**







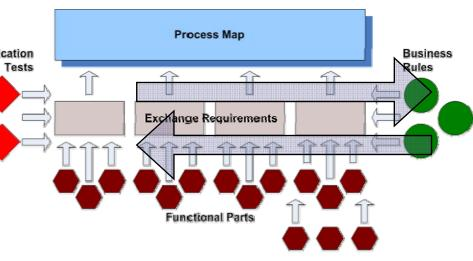
### **Business Rules - Method**



 Assumes that a 'standard' exchange requirement exists

 It does not meet the need for a particular location

 Business rules that may be applied to make the exchange requirement specific to that location









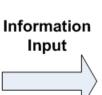
## **Business Rules – Input Sources**

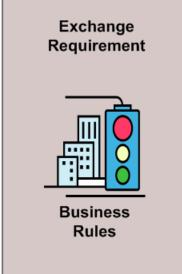


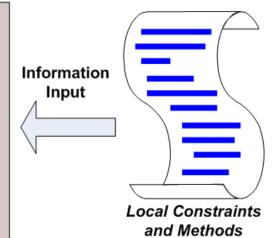




Standard Exchange Requirement





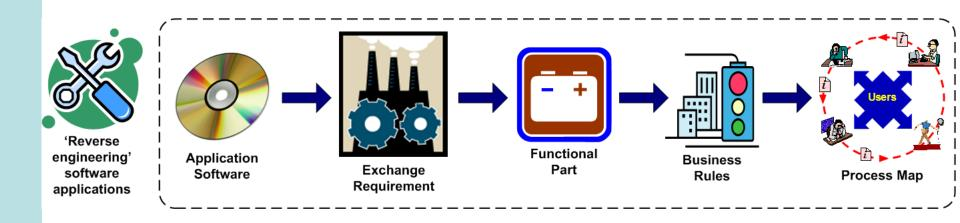




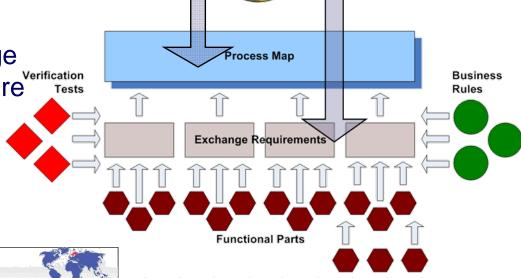




## **Reverse Engineering - Method**



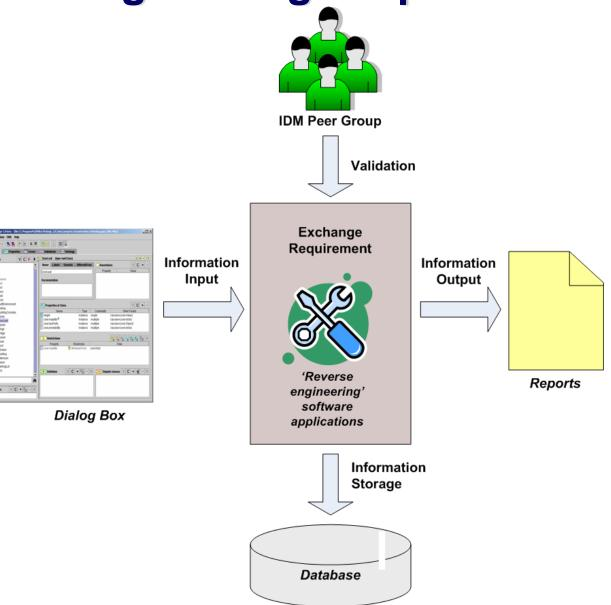
- assumes software capable of dealing with the information exchange(s) exists
- need to capture the exchange requirements that the software can support.







**Reverse Engineering – Input Sources** 

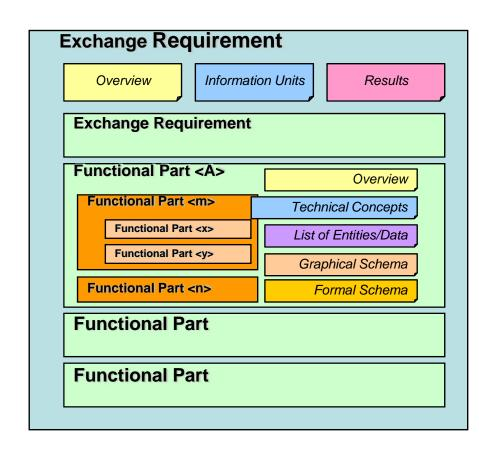






## **Exchange Requirement Development**

- An exchange requirement contains the following sections:
  - header section
    - administrative information
  - overview section
    - short description for the executive user
  - information section
    - detailed non-technical description
  - results section
    - outcome of the exchange requirement

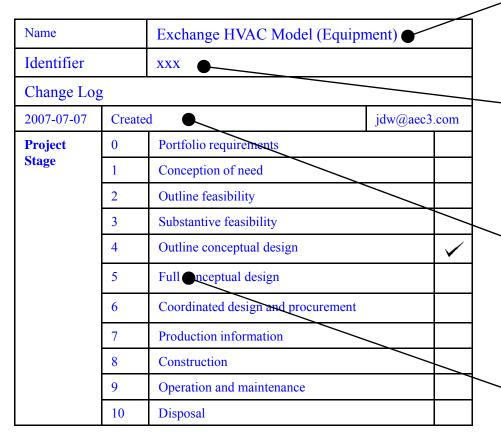








### **Header Section**



- name or title of the exchange requirement.
- conform to the IDM naming rules
- unique identifier (not used)
- will provide link between standard and local exchange requirements
- creation of and changes made to the exchange requirement.
- include date, person identifier and a description of the changes made.
  - project stage (s) for which the exchange requirement is used.
- should be consistently applied to all exchange requirements.







## Naming Rules

- Why do we have naming rules?
  - Consistency in naming
  - Grammatical rules
  - Progressive development of a 'scripting' language
- An exchange requirement name has three parts
  - the prefix 'er' identifies that this component is an exchange requirement
  - an action (or activity) required expressed as a verb
    - All exchange requirements have the action 'exchange'; thus the first part of the name of an exchange requirement will always be 'er\_exchange\_'
  - the subject of the exchange requirement expressed as a noun
- Parameters can be added that enable further qualification.
  - Parameters are expressed as a list within parentheses ()
  - [] and {} are interpreted as being the same as ()
  - Parameters typically restrict the exchange requirement by project stage or actor role or purpose e.g. er\_exchange\_HVAC\_model (equipment)







### **Overview Section**

The scope of this exchange requirement is the exchange of information to enable coordination of equipment with other technical design roles, building design and structural design. It includes the need for shape, size and location of components and also for weight to be included.

This exchange requirement allows for the provision of information at various stages during the design process including outline conceptual or sketch design, full conceptual design and coordinated design. The information provided at each stage is essentially the same. However, the level of certainty regarding equipment and components used will increase at each stage allowing greater certainty in space provision.

It is assumed that the information provisions outlined in the exchange requirement er\_exchange\_HVAC\_model (space) have been satisfied. This provides an initial assessment of spaces from the perspective of building design and HVAC design as well as project details.

Information provided through this exchange requirement includes:

- HVAC component type and size
- Shape representation of component type
- Weight of component type
- Location and orientation of occurrences of component type

- states aims and content of in terms familiar to the user
- should be understood by a user aware of what is to be achieved
- first part is an 'excerpt'
  - abbreviated description of the exchange requirement for web sites, Wiki site
  - remainder extends the discussion and makes clear the intended content and purpose
- no deep technical discussion, use of computer terms, reference to format etc







### **Information Section**

- Describes a set of information units needed to satisfy the requirement.
  - An information unit typically deals with one type of information or concept of interest such as the overall project, walls, windows





## Information Units (Preconditions)

Space programming will have been carried out and the area requirements for each space determined. This is so that the total calculated area of the space after configuration can be tested against the space requirement

Precondition: er\_exchange\_space\_program (outline)

- Actions (other exchange requirements) that must have been completed prior to the execution of the current exchange requirement.
- Define the minimum state of a model prior to which the exchange requirement cannot be performed
- Define a (potential) contractual obligation
- Quality statement #1





## Information Units (Technical)

Each information unit is broken into parts.

#### **Building**



For technical detail, refer to fp\_model\_building

#### / | Placement

This is the placement and orientation of the building relative to the datum point (0, 0, 0) established

#### ✓ Building shape

This is strictly optional since it is not a specific requirement for energy analysis but should be available via the same mechanism as the geometry provided for spaces (q.v.). It may however be useful to provide an overall visual context for the space model and is therefore recommended.

#### **✓** | Composition Type

Every building must be defined in terms of its composition type (COMPLEX, ELEMENT, PARTIAL).

Name of the information unit

Description of the information that is exchanged

Functional part providing detailed technical support on this information unit

Attributes/properties that must be exchanged for the provisions of this exchange requirement to be satisfied.







#### Results

 Identify the form of output of the exchange requirement and for whom it is provided

Relevance of information Form in which the information is provided (always assumed to be digital) to the receiving actor Description of the Role of receiving actor information provided **Information Provided Actor Receiving Result type** R 0 M (FP/ER/Document/  $\mathbf{E}$ PSet/ Specification etc.) C T Model Building model updated for component information. **Building Design** Shape and location of components may have been provided previously or Electrical Design may be specified through this exchange requirement. Piping Design Structural Design





